



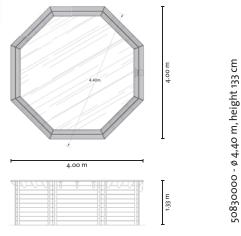
Sizes and models

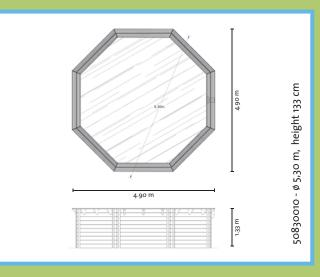
Swimming pool

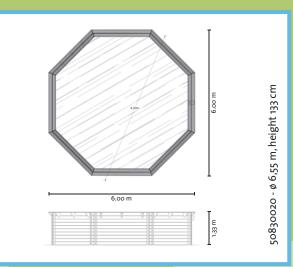
Article number	Description
50830000	ø 4,40 m, height 133 cm
50830010	ø 5,30 m, height 133 cm
50830020	ø 6,55 m, height 133 cm
50830030	6,40 m x 4,00 m,
	height 133 cm
50830040	8,40 m x 4,90 m,
	height 133 cm


Timberpool swimming pools, existing from:

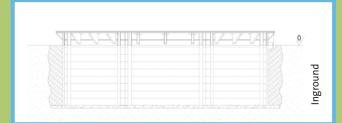
- Swimming pool (Wall thickness 42mm)
- Swimming pool liner
 (Blue, thickness 75/100)
- Skimmer and inlet
- Stainless Steel ladder
- Wooden ladder (Larchwood and Balau)
- Filter and pump

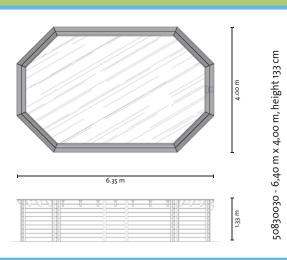


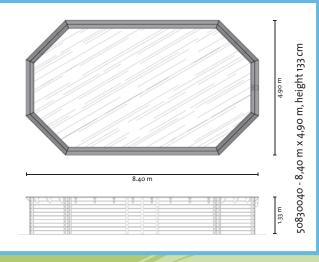














Covers

Solar cover

Winter cover





A sturdy construction

A Timberpool wooden swimming pool is constructed by stacking beams one on top of the other using a tongue and groove linking system, this gives an optimum pressure distribution of the water against the beams. This tongue and groove system is stronger than just placing beams on top of each other. If you choose an oval pool the sideways pressure of the water is suported by H section strong galvanised steel profiles, these steel structural supports are neatly finished by using matching larch wood cappings.





